





8-port 10/100 Mbps PoE(PSE) IoT Switch

■ 8 PoE/PoE+ PSE capable ports, fully compliant to IEEE 802.3af/at ■ Up to 30 watts per PoE port at 24 ~ 57 VDC Power Input ■ Ethernet Bypass for Port 7 & Port 8 ■ Power Management and Schedule Control for each PoE port ■ Web GUI configuration and management ■ SNMP_v2c Supports ■ Modbus Function Supports

Introduction

The iNS-308 is 8-Port IoT Switch. Supports auto-negotiation, flow control and auto MDI/MDI-X function, providing up to 30W per port and independent PoE status LED can easily and quickly eliminate abnormalities.

Support simple and friendly UI, the user can manage the power supply status of the PoE device through the web page remotely.

It also supports the power scheduling function so that the device will automatically turn off the power when it is not needed in order to achieve the purpose of energy saving.

iNS-308 features redundant & boost power design for use PoE application without 48V Power supply.

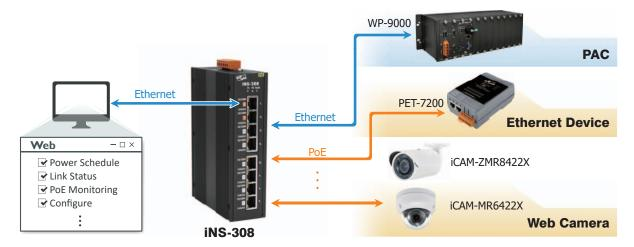
Specifications

Model	iNS-308		
EMS Protection	EMS Protection		
EFT (IEC 61000-4-4)	± 1 kV		
ESD (IEC 61000-4-2)	± 4 kV Contact		
LED Indicators			
Status	PWR1, PWR2, Fault, POE, Link/Act, Speed		
Ethernet			
Ports	8 x RJ-45, 10/100Base-TX		
Standards	IEEE 802.3 for 10 Base-T IEEE 802.3u for 100 Base-TX IEEE 802.3x for Flow Control, Back Pressure Flow Control IEEE 802.3af Power Over Ethernet IEEE 802.3at Power Over Ethernet EEE 802.3at Power Over Ethernet Energy Efficient Ethernet (EEE) as per 802.3az; this provides power savings during idle network activity		
Processing Type	Store & forward		
MAC Table	16 K		
Frame Buffer Memory	4 Mbit		
Isolation	1500 Vrms 1 minute		
PoE Technology			
PoE Compliance	100% IEEE 802.3at compliant		
PoE Power	Up to 30 watts per port		
PoE Pin Assignments	V+ (pin 1, 2), V-(pin 3, 6) , alternative A		
PoE Voltage	+53 VDC		
Power			
Reverse Polarity Protection	Yes		
Input Range	24 ~ 57 VDC Redundant dual Input		
Redundant Power Inputs	Yes		
Consumption	0.22 A @ 24 VDC without PD loading, 10A @ 24VDC with PD full loading (30W per ports) 0.10 A @ 53 VDC without PD loading, 5A @ 48VDC with PD full loading (30W per ports)		
Alarm Output	Yes, Relay 1 A @ 30 VDC		
Mechanical			
Casing	Metal		
Dimensions (mm)	DIN-rail mounting: 42 x 164 x120 mm		
Installation	DIN-rail mounting or wall mounting (optional)		
Environment			
Operating Temperature	-25 °C ~ +75 °C		
Storage Temperature	-40 °C ∼ +85 °C		
Humidity	10% ~ 90% RH, non-condensing		

ICP DAS CO., LTD Website: http://www.icpdas.com Vol. 2022.12 1/3

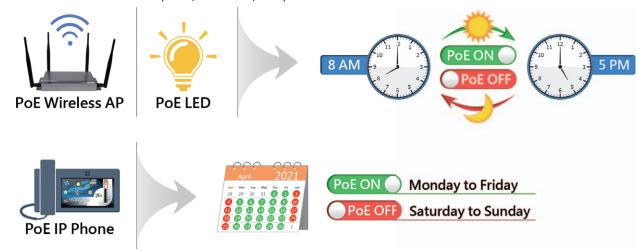
■ Web GUI Management Interface

iNS-308 IoT Switch Support Web GUI management interface, easy and quick to confi gure and monitoring Ethernet status, PoE Voltage, Current and Consumption, Provide customers with new options for intelligent management.



■ Power On/Off Schedule

An individual power on/off schedule is provided for each PoE port of the iNS-308. Auto turning off and turning on the devices at selected times can save manpower, time costs, and power when the devices are not in used.



■ Power Reset Schedule

The PoE powered devices may become slow or inoperable if they are left on for too long. A simple reset can help you to solve most problems most of the time. The iNS-308 offers an individual power reset schedule for each PoE port, you can configure the schedule through a web browser to reset your devices regularly and keep them working in good condition.



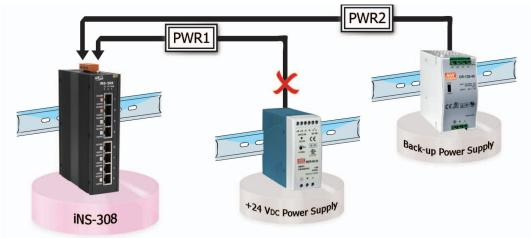
ICP DAS CO., LTD Website: http://www.icpdas.com Vol. 2022.12 2/2



■ Redundant Power Input

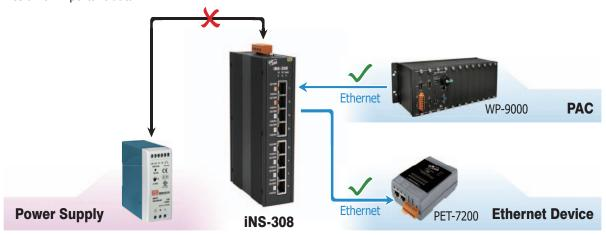
Both power inputs can be connected simultaneously to live DC power sources. If one power source fails, the other live source will act as a backup, and automatically supplies all of iNS-308 power needs.

If operating at high loading (total PoE Loading over 60w) suggest used dual input power supply.

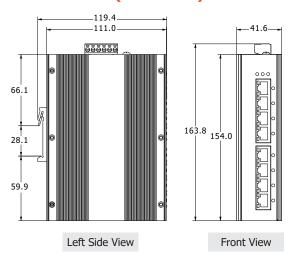


Ethernet bypass application

Supports Daisy chain technology, when iNS-308 Power fail, Port 7 & Port 8 will bypass Ethernet signal ensure the transmission of important data.



■ Dimensions (Units: mm)



■ Ordering Information

8-port 10/100 Mbps PoE(PSE) IoT Switch

Accessories (Optional)

SDR-240-24 CR	Power Supply, 88~264VAC to 24VDC/10A, 240 W, DIN-rail mounting (RoHS)
ASO-0015 CR	Wall Mount Kit (W:28mm) (RoHS)

ICP DAS CO., LTD Website: http://www.icpdas.com Vol. 2022.12 3/3