

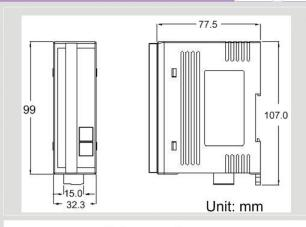
DeviceNet Series Products

16-channel Isolated DI module of DeviceNet Slave





CAN-2053D



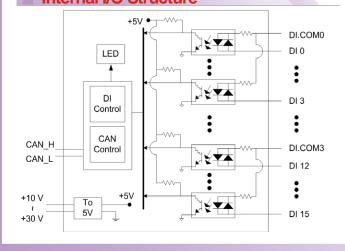
Dimensions

The CAN-2053D follows DeviceNet specification Volume I/II, Release 2.0. User can access the digital output status and set the configuration via DeviceNet EDS file. CAN-2053D has 16-channel isolated sink/source input and it can be used to various applications, such as PNP, NPN, TTL, relay contact and so forth. By owing to the DeviceNet masters of ICP DAS, you can quickly build a DeviceNet network to approach your requirements.

Features

- DeviceNet general I/O slave devices.
- Group 2 Only Server (non UCMM-capable)
- Support Predefined Master/Slave Connection Set
- Connection supported:
 - 1 connection for Explicit Messaging
 - 1 connection for Polled I/O
 - 1 connection for Bit-Strobe I/O connection
- Provide EDS file for DeviceNet master interface.
- Support Application: PNP, NPN, TTL, and Relay Contact.
- ESD Protection 4 kV Contact for each channel

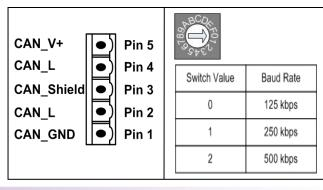
Internal I/O Structure



I/O Pin & Wire Connection

Terminal No.	Pin Assignment DI.COM	Input Type	ON State LED ON Readback as 1	OFF State LED OFF Readback as 0
[02 02 03	DI.0 DI.1	Relay Contact	Relay On	Relay Off
04 05 06	DI.2 DI.3 DI.COM		+ DI.COM DI X	+ DI.COM DI X
[0 07	DI.4	TTL/CMOS Logic	Voltage > 10 V	Voltage < 4 V
[0 09	DI.6		Logic Power O Logic Level Low DI X	Logic Power C Logic Level Low
[o 11	DI.COM		Open Collector On	Open Collector Off
\ <u>\</u>	DI.9 DI.10	NPN Output	OFFICE DICOM OFFICE DE	
[] 15	DI.11			[DH4] [] JH40]
[a] 16	DI.COM DI.12	PNP Output	Open Collector On	Open Collector Off
[18 19	DI.13 DI.14		DI.COM DI X	□ DI.COM
[20	DI.15			

CAN Pin & Baud Rate Rotary





Hardware Specifications

CAN Interface				
DeviceNet Specification	Volume I, Release 2.0 & Volume II, Release 2.0, Errata 5			
DeviceNet subscribe	Group 2 Only Server			
Connection supported	1 connection for Explicit Messaging 1 connection for Polled I/O 1 connection for Bit-Strobe I/O			
Node ID	$0 \sim 63$ selected by rotary switch			
Baud Rate (bps)	125 kbps, 250 kbps, 500 kbps			
Heartbeat/Shutdown message	Yes			
Terminator Resistor	Switch for 120 Ω terminator resistor			
DI Interface				
Channels	16 (Sink/Source)			
ON Voltage Level	$+3.5 \sim +30 \text{ V}_{DC}$.			
OFF Voltage Level	+1 V _{DC} Max.			
Input Impedance	3 kΩ, 0.3 W			
Intra-module Isolation	3750 Vrms			
ESD Protection	4 kV Contact for each channel			
LED				
Round LED	PWR LED, NET LED, MOD LED			
I/O LED	16 LEDs as Digital Input, and 1 LED as terminal resister indicator			
Power				
Input range	Unregulated $+10 \sim +30 \text{ V}_{DC}$			
Power Consumption	1.5 W			
Mechanism				
Installation	DIN-Rail			
Dimensions	32.3 mm x 99 mm x 77.5 mm (W x L x H)			
Environment				
Operating Temp.	-25 ~ 75 ℃			
Storage Temp.	-30 ~ 80 °C			
Humidity	10 ~ 90% RH, non-condensing			

Applications



Ordering Information

CAN-2053D DeviceNet module of 16-channel Isolated Sink/Source Digital Input.