

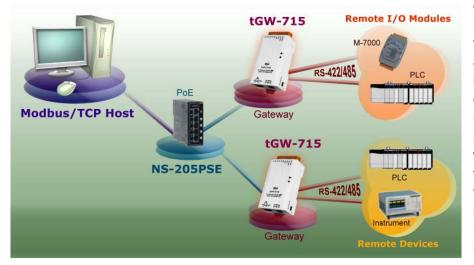
tGW-700 Series



Introduction -

Modbus has become a de facto standard industrial communication protocol, and is now the most commonly available means of connecting industrial electronic devices. Modbus allows for communication between many devices connected to the same RS-485 network, for example, a system that measures temperature and humidity and communicates the results to a computer. Modbus is often used to connect a supervisory computer with a remote terminal unit (RTU) in supervisory control and data acquisition (SCADA) systems.

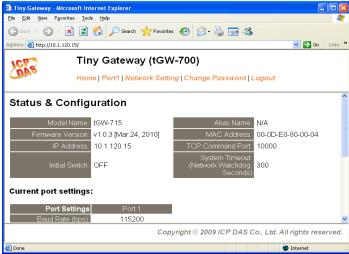
The tGW-700 module is a Modbus TCP to RTU/ASCII gateway that enables a Modbus/TCP host to



communicate with serial Modbus RTU/ASCII devices through an Ethernet network, and eliminates the cable length limitation of legacy communication devices. The module can be used to create a pair-connection application (as well as serial-bridge or serialtunnel application), and can then route data over TCP/IP between two serial Modbus RTU/ASCII devices, which is useful when connecting mainframe computers, servers

or other serial devices that use Modbus RTU/ASCII protocols and do not themselves have Ethernet capability.

DHCP minimizes configuration errors caused by manual IP address configuration, such as address conflicts caused by the assignment of an IP address to more than one computer or device at the same time. The tGW-700 module supports the DHCP client function, which allows it to easily obtain the necessary TCP/IP configuration information from a DHCP server. The module also contains a UDP responder that transmits its IP address information in response to a UDP search from the eSearch utility, making local management more efficient.



The tGW-700 module features a powerful 32-bit MCU to enable efficient handling of network traffic, and also has a built-in web server that provides an intuitive web management interface that allows users to modify the configuration of the module, including the DHCP/Static IP, the gateway/mask settings and the serial port settings.

The module contains a dual watchdog, including a CPU watchdog (for hardware functions) and a host watchdog (for software functions). The CPU watchdog automatically resets the CPU if the built-in firmware is operating abnormally, while the host watchdog automatically resets the CPU if there is no communication between the module and the host (PC or PLC) for a predefined period of time (system timeout). The dual watchdog is an important feature that ensures the module operates continuously, even in harsh environments.



The tGW-700 module offers true IEEE 802.3af-compliant (classification, Class 1) Power over Ethernet (PoE) functionality using a standard category 5 Ethernet cable to receive power from a PoE switch such as the NS-205PSE. If there is no PoE switch on site, the module will also accept power input from a DC adapter. The tGW-700 module is designed for ultra-low power consumption, reducing hidden costs from increasing fuel and electricity prices, especially when you have a large number of modules installed. Reducing the amount of electricity consumed by choosing energy-efficient equipment can have a positive impact on maintaining a green environment.

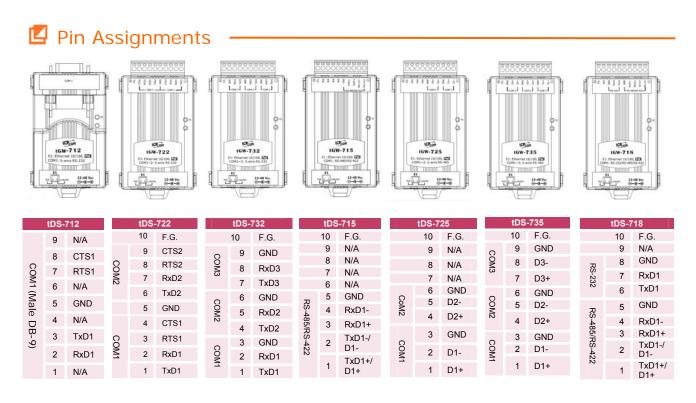
The module is equipped with a male DB-9 or a removable terminal block connector to allow easy wiring. Based on an amazing tiny form-factor, the tGW-700 achieves maximum space savings that allows it to be easily installed anywhere, even directly embedded into a machine. It also supports automatic RS-485 direction control when sending and receiving data, thereby improving the stability of the RS-485 communication.

Applications

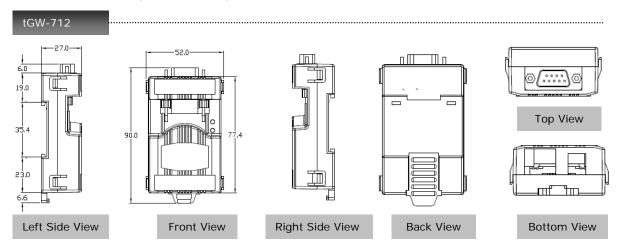
- Factory, Building and Home Automation
- Remote Diagnosis and Management

Specifications

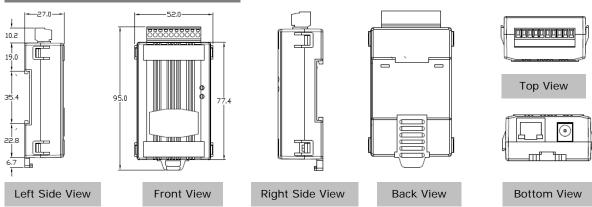
Model	tGW-712	tGW-722	tGW-732	tGW-715	tGW-725	tGW-735	tGW-718	
System								
CPU	32-bit ARM							
Communication Interface								
Ethernet	10/100 Base-TX, 8-pin RJ-45 x 1, (Auto-negotiating, Auto-MDI/MDIX, LED indicator) PoE (IEEE 802.3af, Class 1)							
COM1	5-wire RS-232	5-wireRS-232	3-wire RS-232	2-wire RS-485 4-wire RS-422	2-wire RS-485	2-wire RS-485	3-wire RS-232 2-wire RS-485 4-wire RS-422	
COM2	-	5-wire RS-232	3-wire RS-232	-	2-wire RS-485	2-wire RS-485	-	
COM3	-	-	3-wire RS-232	-	-	2-wire RS-485	-	
Self-Tuner	- Yes, automatic RS-485 direction control							
UART	16c550 or compatible							
COM Port Format								
Baud Rate	115200 bps Max.							
Data Bit	5, 6, 7, 8							
Parity	None, Odd, Even, Mark, Space							
Stop Bit	1, 2							
General	General							
Power Input	PoE: IEEE 802.3af, Class 1 DC jack: +12 ~ 48 V _{DC}							
Power Consumption	0.05 A @ 24 V _{DC}							
Connector	Male DB-9 x1 10-Pin Removable Terminal Block x 1							
Dimensions (WxHxD) (mm)	52 x 90 x 27							
Installation	DIN-Rail Mounting							
Flammability	Fire Retardant Materials (UL94-V0 Level)							
Operating Temperature	-25° ~ 75°C							
Storage Temperature	-30° ~ 80°C							
Humidity	10 ~ 90% RH, non-condensing							
3-Wire RS-232: RxD, TxD, GND (Non-isolated) 5-Wire RS-232: RxD, TxD, CTS, RTS, GND (No-isolated) 2-Wire RS-485: DATA+, DATA-, GND (Non-isolated) 4-Wire RS-422: TxD+, TxD-, RxD+, RxD-, GND (Non-islated)								



☑ Dimensions (Unit:mm) ·



tGW-722/732/715/725/735/718



Ordering Information

tGW-712 CR	Tiny Modbus/TCP to RTU/ASCII gateway with PoE and 1 RS-232 Port (RoHS)
tGW-722 CR	Tiny Modbus/TCP to RTU/ASCII gateway with PoE and 2 RS-232 Ports (RoHS)
tGW-732 CR	Tiny Modbus/TCP to RTU/ASCII gateway with PoE and 3 RS-232 Ports (RoHS)
tGW-715 CR	Tiny Modbus/TCP to RTU/ASCII gateway with PoE and 1 RS-422/485 Port (RoHS)
tGW-725 CR	Tiny Modbus/TCP to RTU/ASCII gateway with PoE and 2 RS-485 Ports (RoHS)
tGW-735 CR	Tiny Modbus/TCP to RTU/ASCII gateway with PoE and 3 RS-485 Ports (RoHS)
tGW-718 CR	Tiny Modbus/TCP to RTU/ASCII gateway with PoE and 1 RS-232/422/485 Port (RoHS)

Accessories

CA-0915	Male DB-9 to Female DB-9 Cable, 1.5 m
CA-0910F	Female DB-9 to Female DB-9 Cable, 1.0 m
CA-0910N	DB-9 Female-Female 3-wire Null Modem Cable, 1 M
CA-PC09F	DB-9 Female connector with plastic cover
NS-205 CR:	Unmanaged 5-Port Industrial Ethernet Switch (RoHS)
NS-205PSE CR:	Unmanaged Ethernet Switch with 4 PoE Ports and 1 RJ-45 Uplink (RoHS)
Available soon FRA05-S12-SU	12 V/0.58 A (max) Power Supply.















CA-0915

CA-0910F

CA-0910N

CA-PC09F

NS-205 CR

NS-205PSE CR

E-mail: service@icpdas.com

FRA05-S12-SU

Website: http://www.icpdas.com